

EM-05-5X Electro-Mechanical Slide Bolt

Push-to-close · Compact size

- Push to close/electrical release
- Small, economical, low power slide bolt fits tight spaces
- Auto-Relock or lock-unlock (2 position)
- Available with 3 Pin Connector or Stripped and Tinned

Material & Finish

Enclosure: Nylon, black Latch Bolt: Acetal, black Housing Assembly Screws: Steel, zinc plated

Electrical Specifications

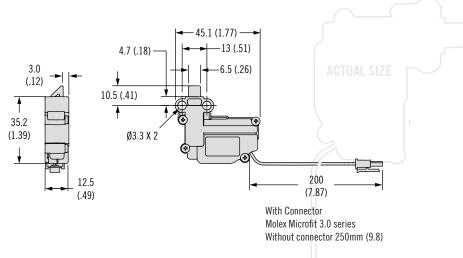
Supply Voltage: $5V \pm 10\%$ Operating Current: < 300mA

Operating Temperature:

 0°C to 60°C

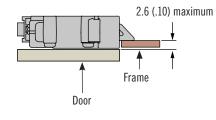
Operating Humidty: 85% max No condensation

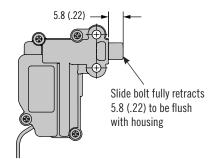
Latch Bolt / Connector Option Shown

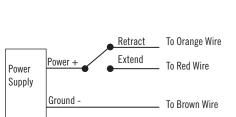


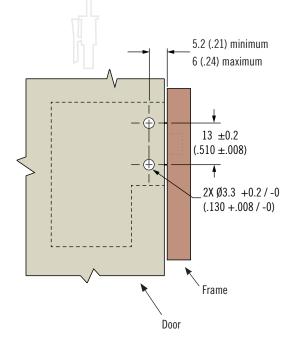
Part Numbers	Connector Type
EM-05-53-2001	with Molex brand Microfit 3.0 connector
EM-05-53-2002	without connector (stripped and tinned)

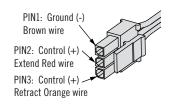
Installation

















EM-05 Miniature Electronic Slide Bolt

Push-to-close · Compact size · Mechanical override

Simple transition from mechanical to electronic access

- Microprocessor controlled gear motor
- Minimal power draw
- Optional internal microswitch for latch open/close output signal
- Accepts signals from any electronic actuation source
- Single or multi-point latching

Material & Finish

Enclosure & Latch Bolt: Thermoplastic **Housing Assembly Screws:** Steel, zinc plated

Electrical Specifications

Recommended Operating Voltage: 12-24 VDC

Typical Operating Current: Less than 600mA at 12 VDC

Control Input

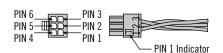
Retracted Position: 12-24 VDC The latch bolt will remain retracted for as long as the signal is present or a minimum of 1 second. Input Signal Current: 25mA Max at 24 VDC

Extended Position: 0 VDC

Side Mount Front Mount 73.5 18.6 Max Travel Ø 4.3 (2.90)(0.73)10 (0.4) (0.17) thru 8 (.32) (\bigcirc) 17.5 17.5 37.5 - 7.3 (0.30) \bigcirc (1.50)(0.70)(0.70)southco REF 10 (0.4) (5.7)15.5 (0.61) 2.8 2.8 (0.11)(0.11)7.8 (0.31) 7mm (0.30) travel 7.8 (0.31) 7mm (0.30) travel 5.25 (0.21) -5(0.2)**® @**O **@**() (1.06)Mechanical Override 13.5 (0.53) - 12 (0.50) Ball End Cable Connector (Will accept \emptyset 1.6 \pm 0.15 (0.063 ± 0.006) cable with $\emptyset 4.78 \pm 0.13$ (0.188 ± 0.005) ball)

Latch Wiring Connection

Molex Microfit 3.0 series



Wire Color Code / Connector Pin Assignment:

See page 272.

PIN 1: Brown: Ground (-)

PIN 2: Red: Power 8 to 26 VDC

PIN 3: Orange: Control Signal 8 to 26 VDC

PIN 4: Black: Microswitch Common

PIN 5: Blue: Microswitch N.O. Contact

PIN 6: None

Miniature Electronic Keeper Part Numbers					
Туре	With Mechanical Override		Without Mechanical Override		
	With Switch	Without Switch	With Switch	Without Switch	
Front Mount Latch Bolt	EM-05-11-111	EM-05-11-101*	EM-05-11-110	EM-05-11-100	
Side Mount Latch Bolt	EM-05-21-111	EM-05-21-101*	EM-05-21-110	EM-05-21-100	

^{*} For Mechanical Version of Front Mount Style order part number EM-05-11-001

Other options available. For complete details on variety, part numbers, installation and specification, go to INFO CLIC





^{*} For Mechanical Version of Side Mount Style order part number EM-05-21-001 (Mechanical version does not include drive motor or electronics)